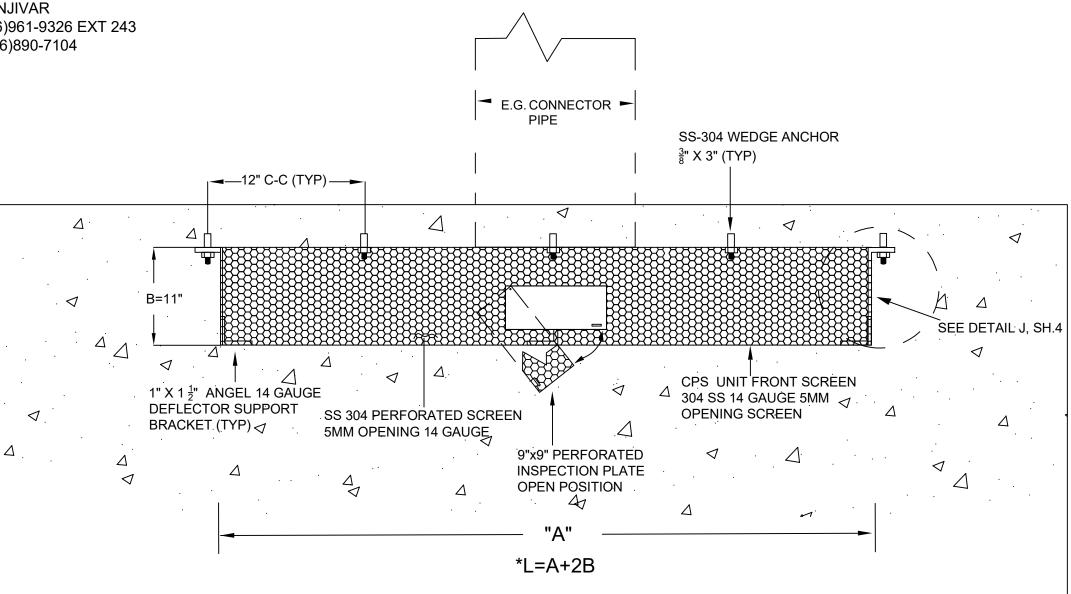




CONNECTOR PIPE SCREEN (CPS) MODEL USW-2M1 FIXED SCREEN WITH SWIVEL ACCESS PLATE

14000 E. VALLEY BLVD CITY OF INDUSTRY, CA 91746 **RAMON MENJIVAR** OFFICE (626)961-9326 EXT 243 DIRECT (626)890-7104



DEFLECTOR DETAIL PLAIN VIEW (SHEET 1)

LOS ANGELES COUNTY DEPARTMENT OF PUBLIC WORKS M ACCEPTED
MAKE CORRECTIONS NOTED
REVISE CALCULATIONS
REJECTED

REVIEW IS PERFORMED BY THE DEPARTMENT TO ENSURE THE CONTRACTOR'S GENERAL CONFORMANCE WITH THE DESIGN CONCEPT OF THE PROJECT AND GENERAL COMPLIANCE WITH THE SPECIFICATIONS. THE CONTRACTOR IS SOLELY RESPONSIBLE FOR THE CORRECTNESS OF DIMENSIONS, PROPER CONSTRUCTION AND INSTALLATION METHODS, AND FOR FULFILLING ALL CONTRACTUAL REQUIREMENTS. ACCEPTANCE INDICATED HEREON DOES NOT RELIEVE THE CONTRACTOR OF THESE OBLIGATIONS.

General Notes

- SEE APPENDIX A-1 AND CPS SIZING TABLES 1 &2
- INSPECTION COVER CAN BE MOVED TO EITHER SIDE (WITH TOOL) TO ALLOW MOSQUITO VECTOR CONTROL TECHNICIAN TO INSERT TEST

UNITED STORM WATER, Inc. 14000 E. VALLEY BLVD CITY OF INDUSTRY CA 91746

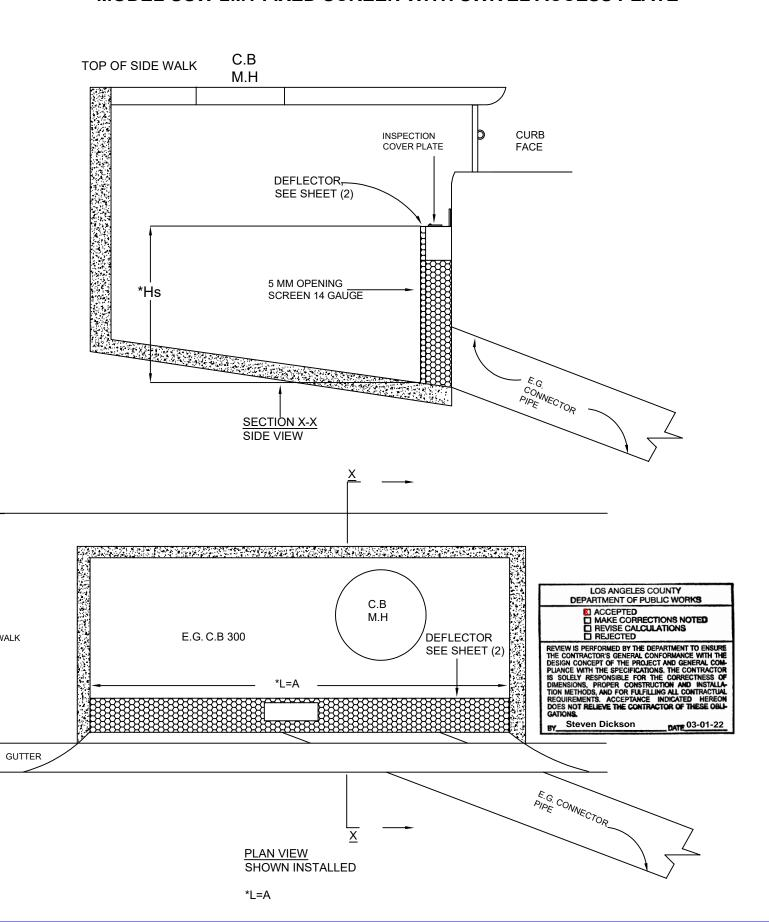
Project USW- 2M1 7/6/2022 2 OF 4 Scale NOT TO SCALE



CONNECTOR PIPE SCREEN (CPS) MODEL USW-2M1 FIXED SCREEN WITH SWIVEL ACCESS PLATE

14000 E. VALLEY BLVD CITY OF INDUSTRY, CA 91746 RAMON MENJIVAR OFFICE (626)961-9326 EXT 243 FAX (626)434-6994 DIRECT (626)890-7104 EMAIL:ramonm@unitedstormwater.com


SIDE WALK



General Not

* SEE APPENDIX A-1 AND APPENDIX B CPS SIZING TABLE 1 & 2

THIS MODEL FOR USE IN SHALLOW CATCH BASINS WHERE CLEARANCE FROM BOTTOM OF TRAFFIC GRATE, OR CATCH BASIN DECK, TO TOP OF DEFLECTOR IS 9 ½" OR LESS.
ALLOWS ACCESS FOR MOSQUITO ABATEMENT ACTIVITIES.



14000 E. VALLEY BLVD CITY OF INDUSTRY CA 91746

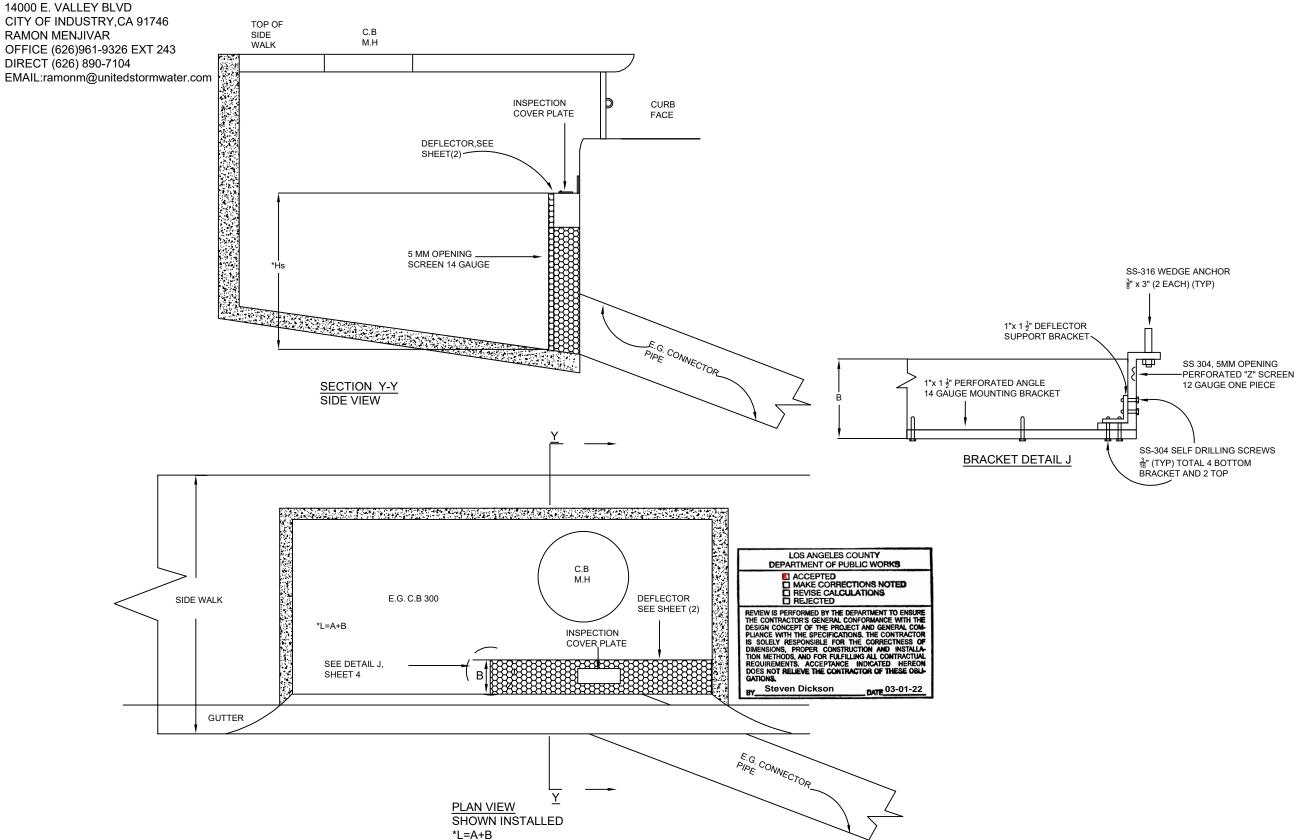
Project	Nome	and A	ddress			

Project		Sheet
	USW-2M1	
Date		
	10/25/2021	3 OF 4
Scale		
	NOT TO SCALE	

UNITED STORM WATER, Inc.

CONNECTOR PIPE SCREEN (CPS) MODEL USW-2M1 FIXED SCREEN WITH SWIVEL ACCESS PLATE

14000 E. VALLEY BLVD CITY OF INDUSTRY, CA 91746 RAMON MENJIVAR OFFICE (626)961-9326 EXT 243 DIRECT (626) 890-7104



General Notes

SEE APPENDIX A-1 AND APPENDIX B CPS SIZING TABLE 1 & 2

THIS MODEL FOR USE IN CATCH BASINS WHERE CLEARANCE FROM BOTTOM OF TRAFFIC GRATE, OR CATCH BASIN DECK, TO TOP OF DEFLECTOR IS 9 ½" OR LESS. ALLOWS ACCESS FOR MOSQUITO ABATEMENT ACTIVITIES.

Revision/Issue Date

UNITED STORM WATER, Inc. 14000 E. VALLEY BLVD

USW-2M1 10/25/2021 4 OF 4 NOT TO SCALE